

Wait Times for Priority Procedures in Canada, 2021

Focus on the First 6 Months of the COVID-19 Pandemic



Production of this document is made possible by financial contributions from Health Canada and provincial and territorial governments. The views expressed herein do not necessarily represent the views of Health Canada or any provincial or territorial government.

Unless otherwise indicated, this product uses data provided by Canada's provinces and territories.

All rights reserved.

The contents of this publication may be reproduced unaltered, in whole or in part and by any means, solely for non-commercial purposes, provided that the Canadian Institute for Health Information is properly and fully acknowledged as the copyright owner. Any reproduction or use of this publication or its contents for any commercial purpose requires the prior written authorization of the Canadian Institute for Health Information. Reproduction or use that suggests endorsement by, or affiliation with, the Canadian Institute for Health Information is prohibited.

For permission or information, please contact CIHI:

Canadian Institute for Health Information 495 Richmond Road, Suite 600 Ottawa, Ontario K2A 4H6

Phone: 613-241-7860 Fax: 613-241-8120

cihi.ca

copyright@cihi.ca

ISBN 978-1-77479-034-2 (PDF)

© 2021 Canadian Institute for Health Information

How to cite this document:

Canadian Institute for Health Information. *Wait Times for Priority Procedures in Canada, 2021: Focus on the First 6 Months of the COVID-19 Pandemic.* Ottawa, ON: CIHI; 2021.

Cette publication est aussi disponible en français sous le titre Les temps d'attente pour les interventions prioritaires au Canada, 2021 : regard sur les 6 premiers mois de la pandémie de COVID-19.

ISBN 978-1-77479-035-9 (PDF)

About this chartbook

The findings in this chartbook reflect wait times for patients who had their procedures done between April and September 2020, and provide comparisons with the same period in previous years.

In 2020, many health care services were cancelled, delayed or modified due to the COVID-19 pandemic (see <u>CIHI's COVID-19 Intervention Scan</u> for more information). This data doesn't represent the experience of all patients during this period, such as those who had their surgeries delayed or rescheduled and who were still waiting as of October 2020.

The following slides are provided for reuse in your own presentations.

Additional resources

The following companion products are available on CIHI's website:

- Wait times for priority procedures in Canada
- Wait times data table
- Wait time metadata



For data-specific information:

healthreports@cihi.ca

cihi.ca

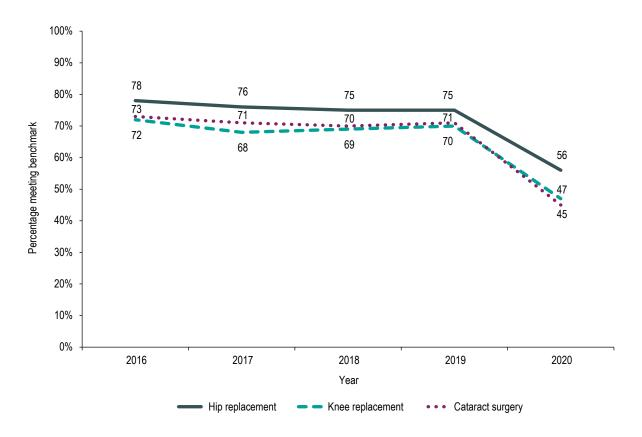


Wait times in Canada, 2020: Key findings

- Cancelled and delayed procedures during the COVID-19 pandemic led to longer wait times for joint replacements and cataract surgeries in 2020. Around half of Canadians did not receive their procedures within recommended time frames, compared with around one-third in 2019.
- For urgent procedures such as radiation therapy and hip fracture repair, most Canadians continued to receive care within benchmark time frames, and the number of procedures done was comparable with that completed in 2019.
- Median wait times improved by 2 or 3 days for Canadians who received breast, bladder, colorectal and lung cancer surgery, while the number of cancer surgeries decreased by about one-fifth compared with 2019.
- · Wait times for magnetic resonance imaging (MRI) scans continued to be longer than those for computed tomography (CT) scans, although the number of diagnostic imaging scans decreased. Wait times varied across provinces.

Half of Canadians did not receive hip and knee replacements or cataract surgeries within recommended wait times

Percentage of patients treated within benchmark time frames, joint replacement and cataract surgery, Canada, April to September, 2016 to 2020



For hip and knee replacements and cataract surgeries, the total number of procedures in 2020 decreased by over one-third compared with 2019.

Procedure	Benchmark time frame
Hip replacement	182 days
Knee replacement	182 days
• • • Cataract surgery	112 days

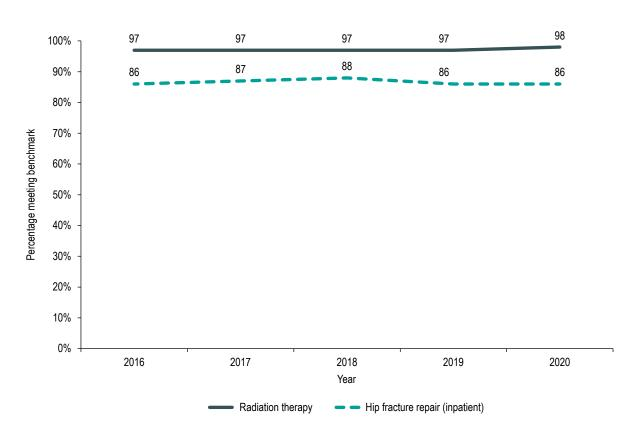
Notes

Wait time data excludes the territories.

For information on wait time definitions and data sources, please see CIHI's wait time metadata page.

Most Canadians continued to receive urgent procedures within benchmark time frames

Percentage of patients treated within benchmark time frames, radiation therapy and hip fracture repair, Canada, April to September, 2016 to 2020



For both radiation therapy and hip fracture repair, the number of procedures done in 2020 was similar to that done in 2019.

Procedure	Benchmark time frame
Radiation therapy	28 days
Hip fracture repair (inpatient)	48 hours

Notes

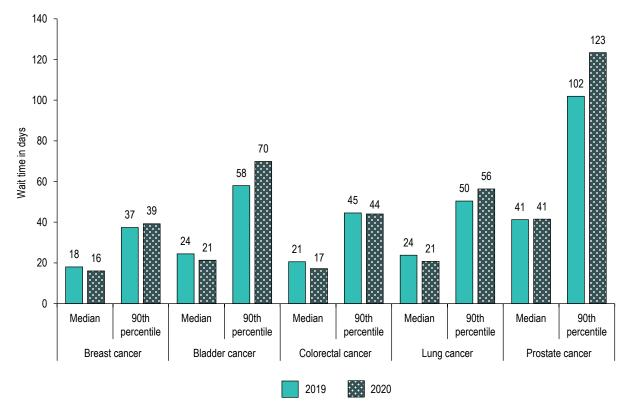
Wait time data excludes the territories. Hip fracture repair wait time data excludes Quebec.

For information on wait time definitions and data sources, please see <u>CIHI's wait time metadata page</u>.

For hip fracture repair, the data source is CIHI's Discharge Abstract Database. For all other procedures, data was provided by provincial health ministries and agencies as part of the annual wait time data submission.

Median wait times improved for most cancer surgeries in 2020 compared with 2019

Median and 90th percentile wait times for cancer surgery, by surgery type, Canada, April to September, 2019 and 2020



The number of cancer surgeries decreased in 2020 by about one-fifth overall, compared with 2019.

Median: Half of all patients waited this many days before receiving care.

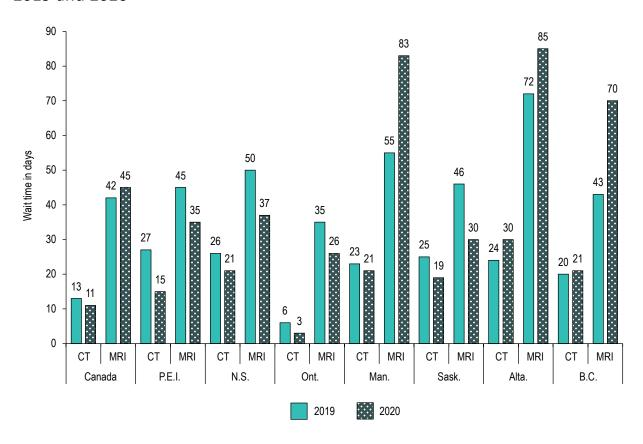
90th percentile: 1 out of 10 patients waited this many days or more before receiving care.

Notes

Wait time data excludes the territories. Manitoba data is not available for bladder, colorectal and prostate cancer wait times. For information on wait time definitions and data sources, please see <u>CIHI's wait time metadata page</u>.

Wait times for MRI scans continued to be longer than those for CT scans

Median wait times for MRI and CT scans, by province, April to September, 2019 and 2020



In 2020, the number of MRI scans decreased by over one-quarter, and CT scan volumes decreased by nearly one-fifth, compared with 2019.

Notes

Diagnostic imaging wait time data excludes Newfoundland and Labrador, New Brunswick, Quebec and the territories. For information on wait time definitions and data sources, please see <u>CIHI's wait time metadata page</u>.

Appendix

Text alternatives for figures

Text alternative for figure on page 5

Table: Percentage of patients treated within benchmark time frames, joint replacement and cataract surgery, Canada, April to September, 2016 to 2020

Surgery	2016	2017	2018	2019	2020
Hip replacement	78%	76%	75%	75%	56%
Knee replacement	72%	68%	69%	70%	47%
Cataract surgery	73%	71%	70%	71%	45%

Notes

Wait time data excludes the territories.

For information on wait time definitions and data sources, please see CIHI's wait time metadata page.

Text alternative for figure on page 6

Table: Percentage of patients treated within benchmark time frames, radiation therapy and hip fracture repair, Canada, April to September, 2016 to 2020

Procedure	2016	2017	2018	2019	2020
Radiation therapy	97%	97%	97%	97%	98%
Hip fracture repair (inpatient)	86%	87%	88%	86%	86%

Notes

Wait time data excludes the territories. Hip fracture repair wait time data excludes Quebec.

For information on wait time definitions and data sources, please see CIHI's wait time metadata page.

For hip fracture repair, the data source is CIHI's Discharge Abstract Database. For all other procedures, data was provided by provincial health ministries and agencies as part of the annual wait time data submission.

Text alternative text for figure on page 7

Table: Median and 90th percentile wait times for cancer surgery, by surgery type, Canada, April to September, 2019 and 2020

	Breast cancer		Breast cancer Bladder cancer			al cancer	Lung	cancer	Prostate cancer		
Year	Median (days)	90th percentile (days)	Median (days)	90th percentile (days)	Median (days)	90th percentile (days)	Median (days)	90th percentile (days)	Median (days)	90th percentile (days)	
2019	18	37	24	58	21	45	24	50	41	102	
2020	16	39	21	70	17	44	21	56	41	123	

Notes

Wait time data excludes the territories. Manitoba data is not available for bladder, colorectal and prostate cancer wait times.

For information on wait time definitions and data sources, please see CIHI's wait time metadata page.

Text alternative for figure on page 8

Table: Median wait times for MRI and CT scans, by province, April to September, 2019 and 2020

	Canada		P.E	.l.	N.	S.	Oı	nt.	Ma	an.	Sa	sk.	Al	ta.	В.	C.
	CT	MRI	СТ	MRI	CT	MRI										
Year	(days)															
2019	13	42	27	45	26	50	6	35	23	55	25	46	24	72	20	43
2020	11	45	15	35	21	37	3	26	21	83	19	30	30	85	21	70

Notes

Diagnostic imaging wait time data excludes Newfoundland and Labrador, New Brunswick, Quebec and the territories.

For information on wait time definitions and data sources, please see CIHI's wait time metadata page.



CIHI Ottawa

495 Richmond Road Suite 600

Ottawa, Ont. K2A 4H6

613-241-7860

CIHI Toronto

4110 Yonge Street Suite 300

Toronto, Ont.

M2P 2B7

416-481-2002

CIHI Victoria

880 Douglas Street

Suite 600

Victoria, B.C. V8W 2B7

250-220-4100

CIHI Montréal

1010 Sherbrooke Street West

Suite 602

Montréal, Que.

H3A 2R7

514-842-2226



